# **SEMINOLE COUNTY 4-H**

# COUNTY EVENTS and SHARE THE FUN 2021







## **Table of Contents**

Page 3	_What is County Events?
Page 4	_Demonstration/Illustrated Talks & Speech Categories
Page 5	_Demonstration/Illustrated Talks & Speech Guidelines
Page 6	_4-H Project Exhibits
Page 7	_4-H Project Exhibits Categories
Page 8-9	_4-H Project Exhibit Guidelines
Page 10	_Game Board Instructions
Page 11-12 _	_Photography Contest
Page 13	_Graphic Design Contest
Page 14	_Sewing/ 4-H Fashion Revue
Page 16	_4-H Awards
Page 17	Entry Deadlines

# SEMINOLE COUNTY 4-H COUNTY EVENTS

## What is County Events?

Every year at County Events, 4-H members ages 8 and up compete with one another; Cloverbuds may participate but are non-competitive. At this event youth have the opportunity to exhibit their knowledge by giving a demonstration, illustrated talk, or speech on a topic related to their 4-H project. There are also opportunities to compete in graphic design contest, photography contest, Fashion Revue and exhibit contests, including products, posters and Game Boards to be judged. Illustrated talks and demonstrations that receive a blue ribbon go onto compete at the district level. Speeches that are top two in their category (general public speaking) and top in their category (horse) compete at the district level.

## The Purpose of County Events

- Develop skills in gathering, preparing, and presenting educational information
- Enhance decision making capabilities
- Gain confidence in public speaking
- Develop good sportsmanship
- Exhibit 4-H project knowledge and skills

## How to Participate

County Events is a very important part of participation in 4-H beyond the club level. At county events you can compete in the following activities:

- Demonstrations/Illustrated Talks
- Public Speaking
- Horse Public Speaking
- Fashion Revue
- Products
- Posters
- Game Board
- Photography
- Graphic Design

#### More information

This packet contains information related to the event, specific guideless for entries, and deadlines. Please review this packet completely.



# 4-H DEMONSTRATIONS/ILLUSTRATED TALKS & PUBLIC SPEAKING



This is your chance to share with others what you have learned about your 4-H Projects through a speech, demonstration, or illustrated talk. For Senior 4-H members this is the first step to attend 4-H University at the University of Florida in Gainesville in July at a reduced cost.

This year, 4-H demonstrations, illustrated talks, and speeches will be virtual competition.

ALL BLUE RIBBON DEMONSTRATIONS AND ILLUSTRATED and THE TOP TWO PUBLIC SPEAKING WINNERS IN EACH AGE DIVISION (JUNIOR, INTERMEDIATE, SENIOR) ADVANCE TO DISTRICT EVENTS. 4-H DISTRICT EVENTS IS TENATIVELY SET FOR MAY 15, 2021, UF/IFAS Extension Orange County, Orlando.

## <u>DEMONSTRATION/ILLUSTRATED TALKS</u> <u>& SPEECH CATEGORIES</u>

#### • ANIMAL SCIENCE

- 1. Animal Industry
- 2. Small Animals & Pets
- 3. Horse

#### • CIVIC & LEADERSHIP DEVELOPMENT

4. Citizenship, Community Service, Global Education, Leadership Development, and Career and Workforce Preparation.

## COMMUNICATIONS & EXPRESSIVE ARTS

- 5. Leisure and Performing Arts
- 6. Communication and Media Arts.

#### • FAMILY & CONSUMER SCIENCES

- 7. Childcare and Child Development
- 8. Clothing and Sewing
- 9. Money Management

#### HEALTHY LIVING

- 10. Food Preparation
- 11. Food Nutrition, Food Safety, and Food Science
- 12. Personal Well-being
- 13. Safety

#### NATURE AND THE OUTDOORS

14. Environment, Marine and Aquatic Sciences, Outdoor Adventures, Shooting Sports, Soil, Water and Land Use, Wildlife, Natural Resources, Earth Sciences, Entomology

## • PLANTS AND GARDENING

15. Plants and Gardening

#### • SCIENCE & TECHNOLOGY

16. Aerospace, Computer, Bicycles, Electricity, Energy, Geospatial, Robotics, Small Engines, Weather & Climate.

# PUBLIC SPEAKING CONTESTS- No Visual Aids

#### • General Public Speaking

Top two (2) in each age division (junior, intermediate, senior) advance to District Events

#### • Horse Public Speaking

Top Juniors, Intermediates, & Seniors advance to District Events. The first place senior county horse public speaking winner qualifies directly for state.

# DEMONSTRATION/ILLUSTRATED TALKS & PUBLIC SPEAKING GUIDELINES

#### **GUIDELINES:**

- 1. No live animals allowed
- 2. You must provide all your own equipment, except a table easel, laptop & projector
- 3. You may do a maximum of one speech, one demonstration, or one illustrated talk, related to your 4-H project.
- 4. 4-H'ers age 5-7 will be judged for comments only
- 5. All categories have both individual & team presentations (*Team members must be in the same age division and limited to two youth*)
- 6. Seniors may not compete in a category in which they have been a State winner

**DEMOSTRATIONS**: A presentation where 4-H members **show how** you make something or do something on a topic related to their 4-H project. Demonstrations are about "doing." In a demonstration, there is always a finished product. Example: Demonstrating how to build a bee house

**ILLUSTRATED TALKS**: A presentation that **tell how** with the aid of visuals: such as posters props, charts, models, pictures and cut-outs.

**SPEECHES**: A presentation given related to their 4-H project <u>without</u> the use of props, posters, or visual aids such as PowerPoint.

GENERAL DEMONSTRATIONS/ILLUSTRATED TALKS: Individual & Team

## **Time Requirements**

Juniors (*ages 8-10*): 3-12 minutes Intermediates (*ages 11-13*): 3-12 minutes Seniors (*ages 14-18*): 5-12 minutes

## • GENERAL PUBLIC SPEAKING: Individual

#### **Time Requirements**

Juniors (*ages 8-10*): prepared speech 3-7 minutes Intermediates (*ages 11-13*): prepared speech 3-7 minutes Seniors (*ages 14-18*): prepared speech 5-7 minutes

- HORSE PUBLIC SPEAKING (topics related to horses): Individual
- \* First place senior County Horse Public Speaking qualifies for State.

#### **Time Requirements**

Juniors (*ages 8-10*): prepared speech 3-7 minutes Intermediates (*ages 11-13*): prepared speech 3-7 minutes Seniors (*ages 14-18*): prepared speech 8-10 minutes

#### HORSE DEMONSTRATIONS/ILLUSTRATED TALKS (topics related to horses): Individual & Team

\* All District blue level senior demonstrations qualify for State

## **Time Requirements**

Juniors (ages 8-10): 3-12 minutes Intermediates (ages 11-13): 3-12 minutes Seniors (ages 14-18): 5-12 minutes

## **4-H Project Exhibits**

## What is an Exhibit?

An exhibit is something that shows what you have done or learned as part of your 4-H club project work.

## Types of Exhibits You Can Enter

- Product Exhibits
- 4-H Promotional Poster Exhibits
- Educational Poster Exhibits
- Game Board Exhibits

## Labeling Your Exhibit

All exhibits must have an exhibit tag\* attached to the exhibit and must include the following information: \*exhibit tags are available in the office or may be printed from this guide

- Name
- 4-H Age (as of September 1, 2020)
- 4-H Club Name
- Category
- Sub-category
- Title of Exhibit
- Short summary about the exhibit. How does the item relate to your 4-H project? What did you learn while making the items?

#### Example:

- Name: Clover Seminole
- Age: 10
- Category: Animal Science
- Subcategory: Animal Industry
- Title: How to halter break a steer
- Summary:
- This year, I had to halter break my steer to prepare for the Central Florida Fair. I learned how to tie a safety release knot and how to lead my steer.

#### • ANIMAL SCIENCE

- 1. Animal Industry
- 2. Small Animals & Pets
- 3. Horse

#### CIVIC & LEADERSHIP DEVELOPMENT

4. Citizenship, Community Service, Global Education, Leadership Development, and Career and Workforce Preparation.

#### • COMMUNICATIONS & EXPRESSIVE ARTS

- 5. Leisure and Performing Arts
- 6. Communication and Media Arts.

#### • FAMILY & CONSUMER SCIENCES

- 7. Childcare and Child Development
- 8. Clothing and Sewing
- 9. Money Management

#### HEALTHY LIVING

- 10. Food Preparation
- 11. Food Nutrition, Food Safety, and Food Science
- 12. Personal Well-being
- 13. Safety

### • NATURE AND THE OUTDOORS

14. Environment, Marine and Aquatic Sciences, Outdoor Adventures, Shooting Sports, Soil, Water and Land Use, Wildlife, Natural Resources, Earth Sciences, Entomology

## PLANT AND GARDENING

15. Plants and Gardening

### SCIENCE & TECHNOLOGY

16. Aerospace, Computer, Bicycles, Electricity, Energy, Geospatial, Robotics, Small Engines, Weather & Climate.

\*\*Youth may submit ONE product exhibit and ONE educational poster per subcategory. Youth may only submit ONE Game Board\*\*

## **4-H Project Exhibits Guidelines**

#### **Product Exhibits**

**PRODUCT EXHIBITS**- These are exhibits that are items that you have made as part of a 4-H project. This includes things such as woodworking, crafts, a dress, animal tracks, first aid kit, cookies, breads, citrus trees, plants, etc. **Product Exhibits** can also be a box type display showing project activities or items that are part of a project. You may only submit 1 product per subcategory.

\*\*Product exhibits do not move onto district or state contest\*\*

All Product Exhibits must have an exhibit tag\* attached to the exhibit and must include the following information:

\*exhibit tags are available in the office or may be printed from this guide

- Name
- 4-H Age (as of September 1, 2020)
- 4-H Club Name
- Category
- Sub-category
- Title of Exhibit
- Short summary about the exhibit. How does the item relate to your 4-H project? What did you learn while making the items?

#### 4-H Educational Poster Exhibits

**EDUCATIONAL/POSTER EXHIBIT**- is using a poster that will show and tell what you did in a project. It may include pictures, drawings, photos, and/or writing. **MAXIMUM SIZE OF POSTER TYPE EXHIBITS IS 14" x 22"** (HALF SHEET OF POSTER BOARD). A 3 sided science board is also acceptable. You may only submit 1 poster per subcategory listed on page 7. No three-dimensional item(s) may be submitted with the poster.

\*\*Posters do not move onto district or state contest\*\*

All posters must have an exhibit tag\* attached to the exhibit and must include the following information:

\*exhibit tags are available in the office or may be printed from this guide

- Name
- 4-H Age (as of September 1, 2020)
- 4-H Club Name
- Category
- Sub-category
- Title of Exhibit
- Short summary about the exhibit. How does the item relate to your 4-H project? What

## 4-H Promotional Poster Exhibits

The purpose of this competition is for 4-H members to design posters that promote 4-H.

## PROMOTIONAL POSTER RULES:

- No copyrighted characters allowed
- Watercolors, markers, pen & ink, pencil, crayon, acrylic, special effects, Computer Enhanced) but it may not be 3 dimensional
- Posters are judged on color, originality, 4-H image, message, and appeal
- If using computer assistance to create components of the poster, a statement of 1 paragraph should be attached explaining how the computer assistance affected the poster's composition
- Name, age, and county should be printed on the back of poster
- No use of photos
- Poster Size Requirements: 14 x 22 inches (1/2 poster board)
- Only 1 Promotional Poster may be submitted

\*\*The 4-H Poster Contest in no longer a state level competition. Winners will not advance. \*\*

All posters must have an exhibit tag\* attached to the exhibit and must include the following information:

\*exhibit tags are available in the office or may be printed from this guide

- Name
- 4-H Age (as of September 1, 2020)
- 4-H Club Name
- Category
- Sub-category
- Title of Exhibit
- Short summary about the exhibit. How does the item relate to your 4-H project? What did you learn while making the items?

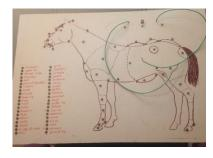
## **Game Board Exhibits**

**GAME BOARD**- is using foam core and wires to form a simple circuit Game Board that will show and tell what you learned in a project. It may include pictures, drawings, photos, and/or writing. Only one Game Board may be submitted. MAXIMUM SIZE OF GAMEBOARD IS 15" x 20". A virtual Game Board workshop will be schedule soon.

## **Game Board Instructions**

#### **Materials:**

14 Gauge Wire for your probes
18 Gauge Wire for battery
22 Gauge Wire for your questions and answers
Brads
Bayonet holder (light bulb holder)
Light Bulb
Foam Core 15" X 20"
9 Volt Batter





#### **Basic Instructions**

- 1. Before punching any holes or wiring anything, begin by laying out your design. Decide what colors you want to use, what your title will be, where the light bulb will be, arrangement of questions and answers.
- 2. Begin by writing out your questions and answers. When you have decided on the location of your questions and answers, punch a hole next to the questions and answers and place a brad in the hole. Be careful that the brads are not touching on the front or back of the board.
- 3. Using the thinnest wire (22 gauge) wire the correct answers to the questions. Using wire strippers take off the plastic insulation of the wire (the insulation can ground your circuit), make sure you do not cut through the wire. Carefully wrap the wire around the brad and open the brad. Tie the other end of the wire to the corresponding answers and attach to its brad in the same manner.
- 4. Punch a hole big enough for your bayonet (light bulb) holder. Be creative, it does not always have to be at the top.
- 5. Near the bayonet holder you will need to place three more brads about 1 ½ inches apart and at least 4 inches from your light bulb.
- 6. To the 3 brads you will wire 2 things to each one
  - a. Brad 1 To the light and the probe to the front of the board
  - b. Brad 2 -To the battery and to the light
  - c. Brad 3 To the battery and the probe on the front
- 7. Check to see if your board works. Place one probe on the brad next to a question and the other probe to the brad of the correct answer. If you wired everything correctly, then that light bulb will light up.

## 4-H PHOTOGRAPHY CONTEST



## **Photography Categories**

Title	Description	
People	Any photo where the main subject(s) is a person or people. Still shots or active.	
Flora and Fauna	Plants, animals; Living items found in nature.	
Scenic	Cityscapes, rural landscapes, natural settings that do not fit into the Flora and Fauna category.	
Still Life	An arrangement or display of inanimate objects.	
Black and White	Any subject presented in black and white.	

## Age Divisions

- Clover Buds (5-7) as of September 1 of the current 4-H year
- Junior (8-10) as of September 1 of the current 4-H year
- Intermediates (11-13) as of September 1 of the current 4-H year
- Seniors (14-18) as of September 1 of the current 4-H year

## Guidelines

- 1. **Number of Entries:** A 4-H youth may **submit up to 5 entries**. However, each entry must be in a different class. You may not enter the same photograph in multiple classes.
- 2. **Eligibility of Photos:** All photographs must have been taken by 4-H members within one year of the state photography contest (June 1). Photos may be submitted only one time and in only one class to the state photography contest.
- 3. **Alterations of Photo:** Although slight computer enhanced photos are allowed, such as crop, trimming, adjusting lighting, and red eye reduction; substantially altered photography, such as changing colors or applying design styles, using computer graphics will disqualify an entry.
- 4. Model Release Statement: New to the Florida 4-H Photography Contest, recognizable pictures of adults or youth under the age of 18 must include a "Model Release" signature. If a minor is in the photo, the signature MUST come from their parent or guardian. If the adult or parent/guardian will not sign the Model Release, then do not submit the photo into the contest. Examples of recognizable and un-recognizable photos of people are included on the Photography Contest Resource Web Page.

## 4-H PHOTOGRAPHY CONTEST

## Sizing of Photographs

When preparing photos for electronic submission it is important to remember that these files will be judged as an 8x10 photo.

Photos should be at least 800 pixels by 1000 pixels. The ideal 8x10 quality is 2400 pixels by 3000 pixels. Any higher variations of the 8x10 ratio are fine. The best way to tell is to take the lower pixel number and divide by the higher pixel number. If you get 0.8 then you've hit the mark. If your photos have a different pixel ratio you may still submit. However the photos will be judged using the 8x10 pixel dimensions, which may cause your photo to appear stretched, compressed, or distorted. If you view a photo's properties on your computer it will tell you the width and height in pixels.

## Guidelines for Submitting Photography

Photographs must be submitted <u>electronically</u> along with a <u>Photo Release Statement</u> at the same time.

Please title each photo in the following format: "Division-Class-Name of 4-H Youth-Photo Title"

When submitting multiple photos and multiple release statements it is best to first put all contents in a zip file. After all contents have been place in a zip file, name the folder with your name. You are now ready to submit them electronically.

## **Editing Photographs**

As is the case with all photos, a little touch up is allowed, such as improve lighting slightly, red eye reduction, crop and trim. However, if the photograph has been substantially manipulated using computer graphic software, such as changed colors, morphed, drew extra shapes, then the photo will be disqualified.

## Judging Criteria

Photos will still be judged on required elements, focus, lighting, subject, composition, impact & creativity. The Photography scoring rubric can be found at this link: <a href="http://florida4h.org/events/photo\_contest/files/Photo\_Judges\_Rubric.pdf">http://florida4h.org/events/photo\_contest/files/Photo\_Judges\_Rubric.pdf</a>

All State Photography Rules and Release Forms are listed on the State 4-H website: <a href="http://florida4h.org/programsandevents\_/photo/">http://florida4h.org/programsandevents\_/photo/</a>

## 4-H GRAPHIC DESIGN CONTEST

## **Graphic Design Contest**

Competition creating a brochure, flyer, PowerPoint presentation or other promotional item that promotes 4-H.

Categories	Description	
Brochure	This is a tri-fold brochure that should contain information on both the front and the back. It should be easily read and printed with 8 ½ x 11	
Flyer	This is an 8 ½ x 11 sheet of paper, that will promote your topic of choice	
Other	Any other promotional material ex: mini-books, bookmarks, postcards, etc.	
PowerPoint Presentation	5-10 slides and a script to accompany the presentation. For best presentation, include the script for each slide in the "notes" section of the PowerPoint	

## **Graphic Design Contest Rules**

- 1. This is an individual event. Entries must be completed by exhibitor, and only one entry per youth participant.
- 2. The entry must be saved as a pdf file, with the exemption of the PowerPoint entries. All files should be saved as follows: Last Name, First Name\_ County\_ Age division\_Class (ex: Clover,Johnny\_Seminole County\_Senior\_ Brochure)
- 3. Graphics become the property of Florida 4-H upon entry and may be used for promotional purposes by Florida 4-H.
- 4. No hand drawn entries will be accepted.
- 5. The entries will be judged on: Font style and graphics, flow of design, color, educational components, and clear delivery of message.
- 6. Use of copyrighted or protected characters or logos is prohibited. Use of the 4-H Emblem: Use of the 4-H Emblem must be in accordance to the graphic standards set by the USDA. Those standards can be found at: <a href="http://florida4h.org/about1/files/nameandemblem.pdf">http://florida4h.org/about1/files/nameandemblem.pdf</a>

State Graphic Design Contest Rules can be found here: http://florida4h.org/projects/communication/Graphic Design Contest Rules.pdf

## **SEWING/ 4-H FASHION REVUE**

Fashions are constructed Florida 4-H youth. Our contest will consists of four age divisions with different garment categories: Traditional (Construction); Recycled; Wearable Art/Embellished; and Needle Arts.

#### **DEADLINES:**

Garments must be turned in during 4-H County Events exhibit check-in: **Tuesday, March 30 through Thursday, April 1** for judging. <u>You must also register in 4-H Online.</u>

All items must have an exhibit tag\* attached to the exhibit and must include the following information:

\*exhibit tags are available in the office or may be printed from this guide

- Name
- 4-H Age (as of September 1, 2020)
- 4-H Club Name
- Category: Family and Consumer Sciences; Sub-category: Clothing and Textiles and Garment Category (Traditional, Recycled, Wearable Art/Embellished, Needle Arts)
- Title of Exhibit
- Short summary about the exhibit. How does the item relate to your 4-H project? What did you learn while making the items?

## **Garment Categories**

- o **Traditional**: Garment is sewn based on the participant's skill level and will be judged accordingly. The garment must have been constructed by the member during the current 4-H year.
- **Recycled:** The participant designs and sews a wearable garment from previously used garments. The garment is different from its original use. No bed sheets, curtains, etc. allowed in this category.
- Wearable Art/Embellished: The youth decorates a garment using arts and crafts techniques. The participant may take an existing garment and outline a design in sequins, beads, etc.
- O Needle Arts: The member demonstrates the ability to knit, crochet or weave a garment and coordinate an outfit around the garment. Accessories do not count in this category.

## Rules & Guidelines

- 1. Fashion Revue is an activity within the Clothing Project, therefore youth participating at all levels must abide by the rules and procedures established for this event.
- 2. The outfit must be created, coordinated and modeled by the 4-H member participant.
- 3. Outfits are subject to review for modesty and appropriate attire. Formal wear may be strapless or have spaghetti straps. No backless dresses, excessive visible cleavage, visible undergarments, lingerie or swim suits are allowed.

- 4. Each member may only enter one category. Teams of two must enter the same category and that will count as one entry for that category.
- 5. Before and After photos of the participant wearing the Wearable Art/Embellished garment is required of all participants.

## 4-H SHARE THE FUN

The 4-H Share the Fun Program is designed to help 4-H'ers discover their talents, develop them, and have opportunities to share those gifts with others. All ages may participate in Share the Fun. This year, 4-H Share the Fun will be a virtual event.

There are five categories:

- Instrumental: Musical instruments of all descriptions
- Vocal: Singing numbers
- Dance: All dance, baton and acrobatic routines
- Dramatic and Novelty: Skits, stunts, pantomimes, monologues, puppetry, ventriloquism, impersonations
- General: Acts which include two or more of these categories

Youth may participate as an individual or team. Teams must consist of youth in the same age group (e.g. junior 4-H'ers) and must have no more than five members in their team.

Songs should be appropriate in theme and content for youth performers. Submit lyrics with data sheet with the video of your performance. Costumes should be able to pass 4-H dress code standards.

After registration is complete, more information will be sent out regarding formatting and how to submit acts for 4-H Share the Fun.



## **Awards**



## **Competition Categories**

County Events is comprised of 5 separate competitions:

- 1. Demonstrations/Illustrated Talks & Speeches
- 2. Fashion Revue
- 3. Exhibits (products, posters, and Game boards)
- 4. Photography
- 5. Graphic Design

Youth between the ages of 8-18 will receive a Blue, Red, or White ribbon for each entry. Cloverbuds (ages 5-7) will receive a participation ribbon for each entry.

Ribbons will be given based on the following scores:

90-100 BLUE 80-89 RED 79 & below WHITE

## **Top Competitor Award**

Top Competitor awards will be awarded based on the point system described below. All ribbons earned per entry in the **Exhibit Competition** (only) for Juniors, Intermediates and Seniors will be tallied. The top two youth in each age division with the highest total points will receive the Top Competitor Award.

Blue Ribbons = 15 points Red Ribbons = 10 points White Ribbons = 5 point

## **Clover Dollars**

Each 4-H'er will receive \$25 Clover Dollars for 4-H Presentations: demonstration, illustrated talks and speeches that can be used to pay registrations for events or buy 4-H items.

## **Entry Deadlines**

# All youth must register for Count Events in 4-H Online by March 26th, 2021

## March 26th

4-H Photography and Graphic Design entries can be submitted using the Google form links below.

Entries must be submitted by March 26, 2021 at 11:59 p.m.

4-H Graphic Design: <a href="https://forms.gle/PRCw29MDncHArZMJ8">https://forms.gle/PRCw29MDncHArZMJ8</a>

4-H Photography Contest: <a href="https://forms.gle/rsfzakmyc5Uxmx9aA">https://forms.gle/rsfzakmyc5Uxmx9aA</a>

## March 30th-April 1st

Turn in Product Exhibits, Promotional Posters, Educational Posters, Fashion Revue Garments and Game Boards to the 4-H Office 8:00 a.m. to 5 p.m. No entries will be accepted after 5:00 p.m. on Thursday, April 1<sup>st</sup>.

The office will be open for drop offs until 6:30 p.m. on 4/1/21 only. You must preregister if you plan to drop on 4/1/21 after 5 p.m.

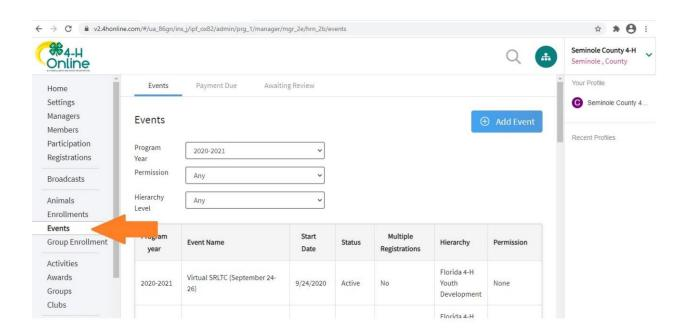
Please register here: https://4-h county events after 5 drop off.eventbrite.com

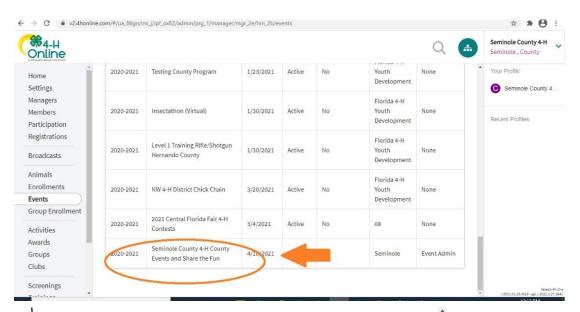
Once registration has closed in 4-H Online, you will receive follow-up information and a link to submit a video of your demonstration, illustrated talk or speech, and pictures of visual aids or PowerPoint, if applicable.

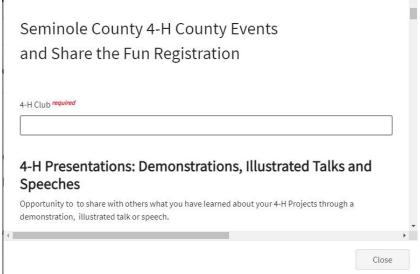
## How to Register for County Events

- 1. Log into your 4-H Online profile.
- 2. Select "Events" on the left-hand tool bar.
- 3. Scroll down until you find "Seminole County 4-H County Events and Share the Fun."
- 4. Click to register and you'll be taken to the registration form.
- 5. Complete registration. Please note that some questions require an answer.

Once you have registered for your Demo/Illustrated talk, speech in 4-H Online you will receive a follow-up email containing a link to submit your video and ppt.







# Seminole County 4-H Exhibit Night Entry Tag

All entries must include an Entry Tag

Name			
4-H Age (as of September 1, 2020)			
4-H Club Name			
Category			
Sub-Category			
Title of Exhibit			
Short Summary about the exhibit			
How does the item relate to your 4-H Project?	·		
What did you learn while making this exhibit?			