

Demographic and Income Profile

Casselberry city, FL (1211050) Casselberry city

Geography: Place

Prepared by Esri

| Summary | | Census 201 | | Census 2020 28,794 | | 2023 29,068 | | 2 |
|-----------------------------------------------------|--------|--------------------|----------|---------------------------|--------|-----------------------|----------|----|
| Population | | 26,0 | | | | | | |
| Households | | 11,2 | | 12,3 | 349 | 12,626 | | 1 |
| Families | | 6,47 | | 2 | - | 7,018 | | |
| Average Household Size Owner Occupied Housing Units | | 2.3 | | 2 | .31 | 2.28 | | |
| ' ' | | 6,63 | | | - | 6,897 | | |
| Renter Occupied Housing Units | | 4,63 | | | - | 5,729 | | |
| Median Age | | 37 | | | - | 40.8 | | NI |
| Trends: 2023-2028 Annual Rate | | | Area | | | State | | Na |
| Population | | | 0.33% | | | 0.63% | | |
| Households | | | 0.47% | | | 0.77% | | |
| Families | | | 0.54% | | | 0.74% | | |
| Owner HHs | | | 0.70% | | | 0.93% | | |
| Median Household Income | | | 2.11% | | | 3.34% | | |
| | | | | | | 2023 | | _ |
| Households by Income | | | | | umber | Percent | Number | F |
| <\$15,000 | | | | | 1,427 | 11.3% | 1,226 | |
| \$15,000 - \$24,999 | | | | | 987 | 7.8% | 838 | |
| \$25,000 - \$34,999 | | | | | 1,060 | 8.4% | 903 | |
| \$35,000 - \$49,999 | | | | | 1,772 | 14.0% | 1,595 | |
| \$50,000 - \$74,999 | | | | | 3,356 | 26.6% | 3,291 | |
| \$75,000 - \$99,999 | | | | | 1,529 | 12.1% | 1,717 | |
| \$100,000 - \$149,999 | | | | | 1,539 | 12.2% | 2,004 | |
| \$150,000 - \$199,999 | | | | | 660 | 5.2% | 965 | |
| \$200,000+ | | | | | 296 | 2.3% | 384 | |
| Median Household Income | | | | ¢5 | 55,502 | | \$61,616 | |
| Average Household Income | | | | | 2,841 | | \$84,655 | |
| Per Capita Income | | | | | 31,657 | | \$37,037 | |
| Ter capita meome | | Cen | sus 2010 | Ψυ | 11,037 | 2023 | ψ37,037 | |
| Population by Age | | Number | Percent | N | umber | Percent | Number | F |
| 0 - 4 | | 1,379 | 5.3% | | 1,360 | 4.7% | 1,425 | |
| 5 - 9 | | 1,388 | 5.3% | | 1,358 | 4.7% | 1,367 | |
| 10 - 14 | | 1,406 | 5.4% | | 1,348 | 4.6% | 1,407 | |
| 15 - 19 | | 1,721 | 6.6% | | 1,449 | 5.0% | 1,384 | |
| 20 - 24 | | 2,236 | 8.6% | | 1,775 | 6.1% | 1,860 | |
| 25 - 34 | | 3,931 | 15.1% | | 4,959 | 17.1% | 4,385 | |
| 35 - 44 | | 3,434 | 13.2% | | 3,744 | 12.9% | 4,204 | |
| 45 - 54 | | 3,782 | 14.5% | | 3,527 | 12.1% | 3,414 | |
| 55 - 64 | | 3,127 | 12.0% | | 3,767 | 13.0% | 3,643 | |
| 65 - 74 | | 1,980 | 7.6% | | 3,401 | 11.7% | 3,516 | |
| 75 - 84 | | 1,227 | 4.7% | | 1,758 | 6.0% | 2,189 | |
| 85+ | | 406 | 1.6% | | 622 | 2.1% | 758 | |
| 837 | Cei | nsus 2010 | | sus 2020 | 022 | 2023 | 736 | |
| Race and Ethnicity | Number | | Number | Percent | Number | | Number | Р |
| White Alone | 20,683 | 79.5% | 17,254 | 59.9% | 17,138 | | 16,606 | |
| Black Alone | 2,374 | 9.1% | 2,933 | 10.2% | 3,142 | | 3,337 | |
| American Indian Alone | 97 | 0.4% | 112 | 0.4% | 114 | | 124 | |
| Asian Alone | 739 | 2.8% | 948 | 3.3% | 946 | | 1,101 | |
| Pacific Islander Alone | 26 | 0.1% | 22 | 0.1% | 28 | | 25 | |
| Some Other Race Alone | 1,225 | 4.7% | 2,682 | 9.3% | 2,750 | | 3,083 | |
| Two or More Races | 872 | 3.4% | 4,843 | 16.8% | 4,950 | | 5,276 | |
| .wo or Flore Naces | 0/2 | J. T /0 | 1,073 | 10.0 /0 | 7,530 | 17.070 | 3,210 | |
| Hispanic Origin (Any Race) | 5,524 | 21.2% | 8,599 | 29.9% | 8,751 | 30.1% | 9,270 | |
| Note: Income is expressed in current dol | | | 0,000 | | 0,, 51 | 301170 | 5,2,0 | |

July 28, 2023

©2023 Esri Page 1 of 2

Source: Esri forecasts for 2023 and 2028. U.S. Census Bureau 2010 decennial Census data converted by Esri into 2020 geography.

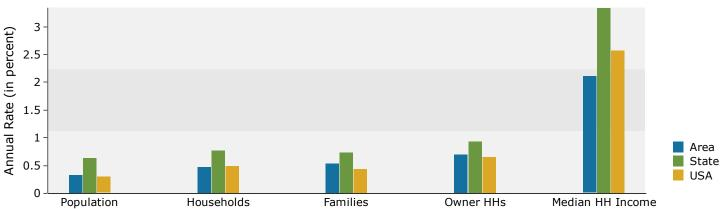


Demographic and Income Profile

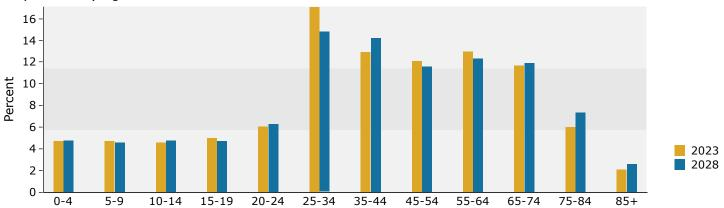
Casselberry city, FL (1211050) Casselberry city Geography: Place

Prepared by Esri

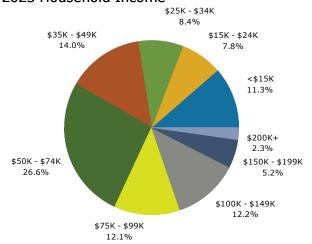
Trends 2023-2028



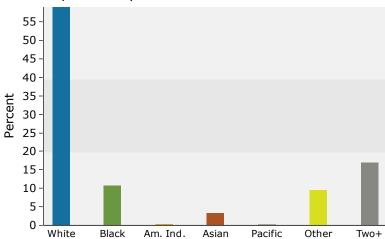
Population by Age



2023 Household Income



2023 Population by Race



2023 Percent Hispanic Origin:30.1%

Source: Esri forecasts for 2023 and 2028. U.S. Census Bureau 2010 decennial Census data converted by Esri into 2020 geography.

©2023 Esri Page 2 of 2