## Demographic and Income Profile

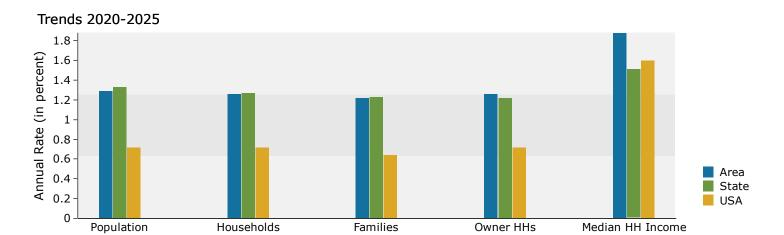
Winter Springs city, FL (1278325) Geography: Place

Summary	Cei	1sus 2010		2020		20
Population		33,332		38,764		41,3
Households		13,123		15,136		16,
Families		9,449		10,780		11,
Average Household Size		2.54		2.56		2
Owner Occupied Housing Units		10,310		11,159		11,
Renter Occupied Housing Units		2,813		3,977		4,
Median Age		41.7		43.3		4
Trends: 2020-2025 Annual Rate		Area		State		Natio
Population		1.29%		1.33%		0.7
Households		1.26%		1.27%		0.7
Families		1.22%		1.23%		0.6
Owner HHs		1.26%		1.22%		0.7
Median Household Income		1.88%		1.51%		1.6
				2020		20
Households by Income			Number	Percent	Number	Pero
<\$15,000			929	6.1%	848	5.
\$15,000 - \$24,999			840	5.6%	771	4.
\$25,000 - \$34,999			1,230	8.1%	1,170	7.
\$35,000 - \$49,999			1,331	8.8%	1,290	8
\$50,000 - \$74,999			2,839	18.8%	2,824	17
\$75,000 - \$99,999			2,152	14.2%	2,219	13
\$100,000 - \$149,999			2,945	19.5%	3,337	20
\$150,000 - \$199,999			1,172	7.7%	1,498	9
\$200,000+			1,697	11.2%	2,159	13
Median Household Income			\$78,600		\$86,257	
Average Household Income			\$105,148		\$118,704	
Per Capita Income			\$40,902		\$46,111	
·	Cer	nsus 2010		2020		2
Population by Age	Number	Percent	Number	Percent	Number	Per
0 - 4	1,482	4.4%	1,627	4.2%	1,774	4
5 - 9	1,858	5.6%	1,872	4.8%	1,972	4
10 - 14	2,406	7.2%	2,264	5.8%	2,347	5
15 - 19	2,663	8.0%	2,414	6.2%	2,402	5
20 - 24	1,888	5.7%	2,271	5.9%	2,005	4
25 - 34	3,582	10.7%	5,055	13.0%	5,501	13
35 - 44	4,384	13.2%	4,689	12.1%	5,568	13
45 - 54	5,916	17.7%	5,519	14.2%	5,252	12
55 - 64	4,710	14.1%	6,042	15.6%	5,889	14
65 - 74	2,484	7.5%	4,218	10.9%	4,947	12
75 - 84	1,469	4.4%	2,026	5.2%	2,785	6
85+	490	1.5%	770	2.0%	884	2
		nsus 2010		2020		2
Race and Ethnicity	Number	Percent	Number	Percent	Number	Per
White Alone	28,858	86.6%	31,989	82.5%	33,260	80
Black Alone	1,837	5.5%	2,561	6.6%	2,930	7
American Indian Alone	86	0.3%	110	0.3%	124	0.
Asian Alone	862	2.6%	1,415	3.7%	1,742	4
Pacific Islander Alone	20	0.1%	36	0.1%	43	0.
Some Other Race Alone	883	2.6%	1,419	3.7%	1,734	4.
	786	2.4%	1,419	3.2%	1,491	3
Two or More Races						
iwo or моге касеs  Hispanic Origin (Any Race)	4,997	15.0%	8,219	21.2%	10,310	24

March 21, 2021

## Demographic and Income Profile

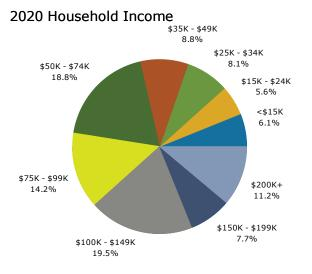
Winter Springs city, FL (1278325) Geography: Place



## Population by Age 1412108642020

35-44

25-34

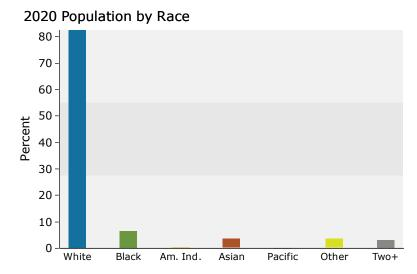


10-14

15-19

20-24

5-9



2020 Percent Hispanic Origin:21.2%

55-64

65-74

75-84

85+

45-54

Source: U.S. Census Bureau, Census 2010 Summary File 1. Esri forecasts for 2020 and 2025.

2025

2

0-4